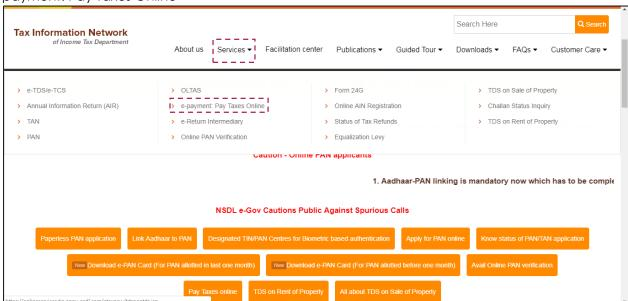
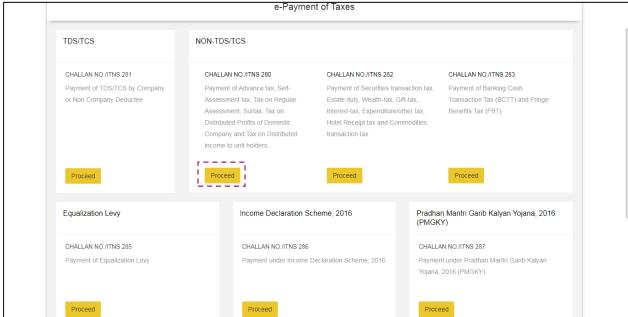


CBDT Payments through Corporate Internet Banking (CIB) of Axis Bank: Shopping Mall

Step 1: To pay CBDT online, visit NSDL site (http://www.tin-nsdl.com) > "Services" tab > select "e-payment: Pay Taxes Online"

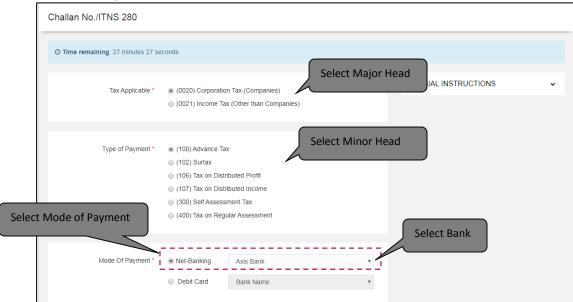


Select the relevant challan (i.e. ITNS 280, 281, 282, 283, 285, 286, 287, Form 26QB, Form 26QC, etc. as applicable) and click "Proceed".



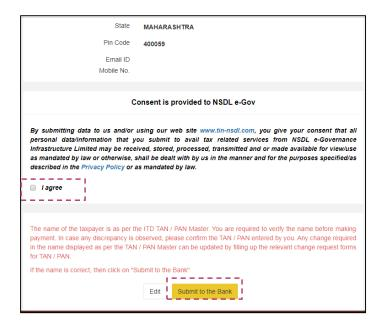


Enter PAN/TAN (as applicable) and other mandatory challan details. Select Mode of Payment as "Net-Banking" and choose "Axis Bank" from the drop down list of banks.



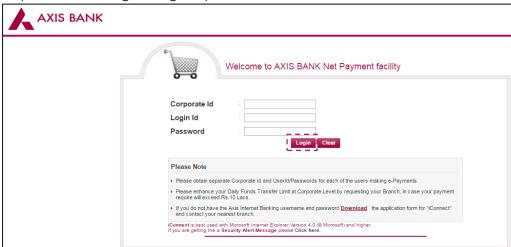
On submission of data entered, a confirmation screen will be displayed. If PAN / TAN is valid as per the Income Tax Department PAN/TAN master, then the full name of the taxpayer as per the master will be displayed on the confirmation screen.

Confirm the data entered and click on "Submit to the Bank".

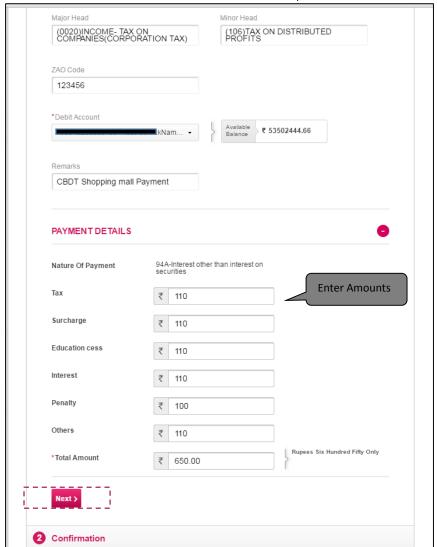




Step 2: Maker to login using Corporate Id, User Name and Password and click on "Login".

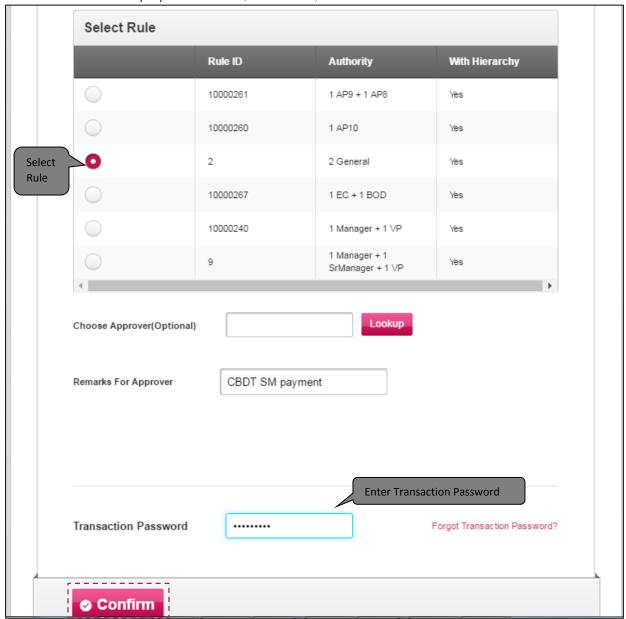


Maker to enter the tax amounts under the respective heads and click "Next".

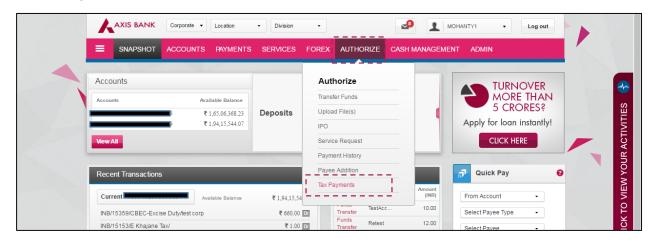




Maker to confirm the payment details, select rule, enter Transaction Password and click "Confirm".

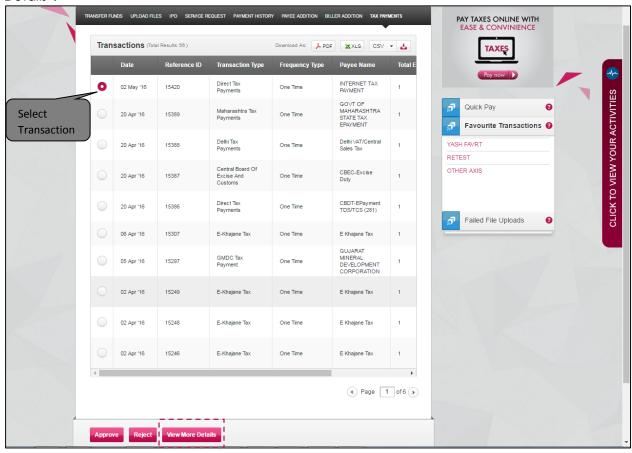


Step 3: Login by Authorizer. Select "Tax Payments" from the "Authorize" tab.

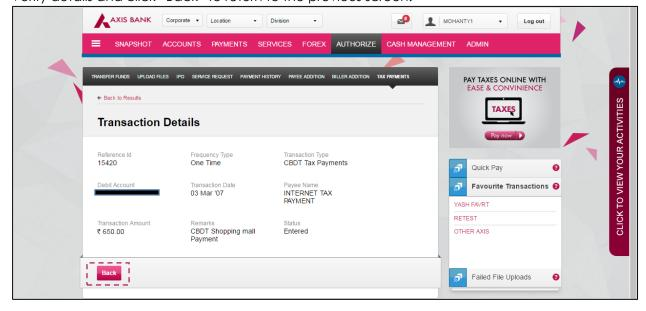




Select the transaction. An option is available to view transaction details by clicking on "View More Details".

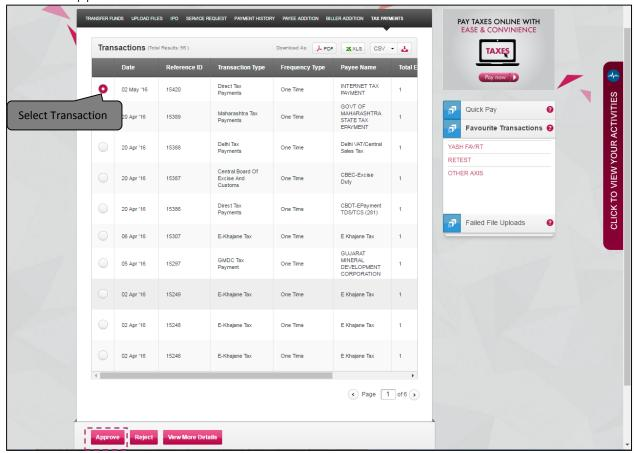


Verify details and click "Back" to return to the previous screen.



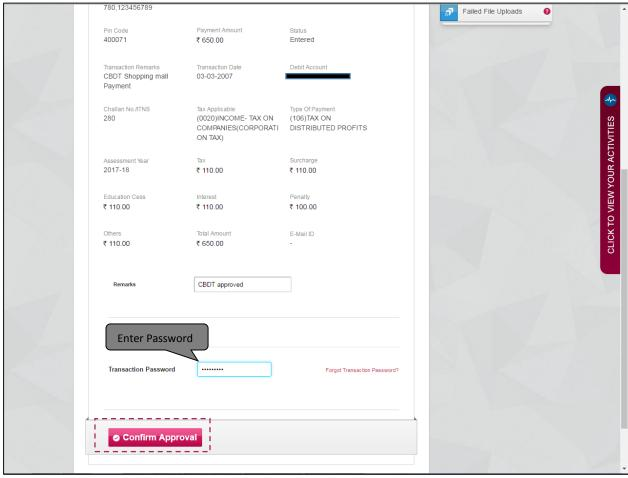


Click on "Approve" to authorize the transaction.





Enter transaction password and click on "Confirm Approval".





The challan will be generated. Option available to print or save as PDF.

