UTI S/T Income Reg Gr

Category **Debt - Short Duration Fund**

Suggested Horizon 18 Months and above

Investment Growth

		_	-	
nves				100
	шы		нани	

The investment objective of the scheme is to generate reasonable income, with low risk and high level of liquidity from a portfolio of debt & money market instruments. However there can be no assurance that the investment objective of the Scheme will be achieved. The Scheme does not guarantee / indicate any returns.

Manager Biography

Sudhir Agarwal since 10/25/2012

Scheme Deatails	
Inception Date	6/23/2003
Minimum Initial	10,000
Annual Report Net Expense Ratio	0.98
NAV (Mo-End)	32.37
Exit Fee	

Portfolio Characteristics			
Modified Duration	1.68		
Avg Eff Maturity	1.96		
Yield to Maturity	9.13		
UTI S/T Income Reg Gr - Operations			
Std Dev 3 Yr (Mo-End)	1.68		
Beta 3 Yr (Mo-End)	1.06		
Sharpe Ratio 3 Yr (Mo-End)	1.90		
Information Ratio 3 Yr (Mo-End)	-0.96		

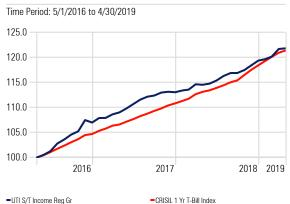
Past performance is not a guarantee of future returns. The value of nvestments may fall as well as rise and investors may not get back the full amount invested. Any decision to invest should be based on a full reading of the offer document. In case of any discrepancy between this sheet and the offer document in force, the offer document shall prevail

Portfolio Date: 4/30/2019

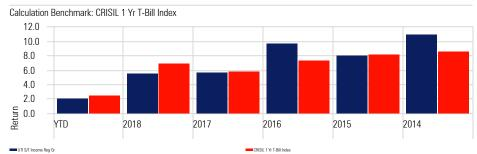
Trailing Returns

Display Benchmark 1: CRISIL 1 Yr T-Bill Index Display Benchmark 2:

125.0 Bmk1 Inv 120.0 3 Months 1.76 2.16 115.0 6 Months 4.35 4.17 110.0 8.51 1 Year 9.59 105.0 7.08 2 Years 8.88 100.0 7.51 3 Years 9.83 5 Years 9.31 6.74 -UTI S/T Income Reg Gr



Returns



Net Current Assets

Axis Bank Limited

STATE BANK OF INDIA

Puniab National Bank

BEC LIMITED

Other

Total

Oriental Bank Of Commerce

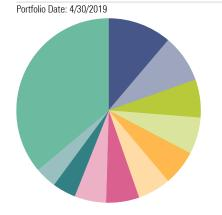
Power Finance Corporation Ltd.

Indiabulls Housing Finance Limited

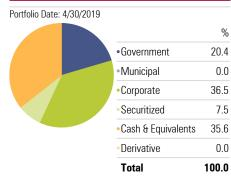
Dewan Housing Finance Corporation Limited

NATIONAL BANK FOR AGRICULTURE AND RURAL DEVELOPMENT

Portfolio Holdings



Portfolio Allocation



Credit Quality

Portfolio Date: 4/30/2019

Total	100.0
 Not Rated 	0.0
•Below B	0.0
•B	0.0
•BB	0.0
•BBB	0.0
•A	16.0
•AA	20.1
•AAA	63.9
	%

11.2

8.4

6.7

6.4

6.1

5.8

58

56

41

38

36.1

100.0

