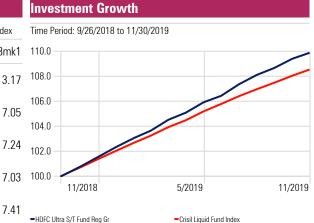
HDFC Ultra S/T Fund Reg Gr

Category **Debt - Ultra Short Term**

Suggested Horizon 3 to 6 Months

	Trailing Returns			
reciation y market stment	Calculation Benchmark: Crisil Liquid Fund Index			
		Inv	Bmk1	
	6 Months	3.73	3.17	
	1 Years	8.18	7.05	
	2 Years		7.24	
	3 Years		7.03	



Scheme Details Inception Date 9/25/2018 Minimum Initial 5.000 Annual Report Net Expense Ratio 0.60 10.99 NAV (Mo-End) Exit Fee 0.00

Portfolio Characteristics			
Modified Duration	0.24		
Avg Eff Maturity	0.29		
Yield to Maturity	5.52		

HDFC Ultra S/T Fund Reg Gr - Snapshot

Total Ret Annlzd 3 Yr (Mo-End)

Std Dev 3 Yr (Mo-End)

Alpha 3 Yr (Mo-End)

Beta 3 Yr (Mo-End)

Sharpe Ratio 3 Yr (Mo-End)

Tracking Error 3 Yr (Mo-End)

Past performance is not a guarantee of future returns. The value of nvestments may fall as well as rise and investors may not get back the full amount invested. Any decision to invest should be based on a full reading of the offer document. In case of any discrepancy between this sheet and the offer document in force, the offer document shall prevail.

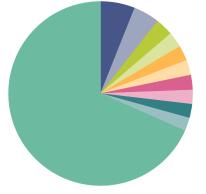
Returns

5 Years



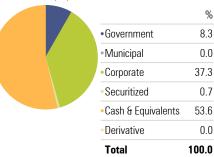
Portfolio Holdings

Portfolio Date: 11/30/2019



Portfolio Allocation

Portfolio Date: 11/30/2019



Credit Quality

Portfolio Date: 11/30/2019

 Rural Electrification Corporation Limited Power Finance Corporation Ltd.

National Bank For Agriculture And Rural Development

Housing Development Finance Corporation Limited

CAN FIN HOMES LIMITED

AXIS BANK LIMITED

Net Current Assets

Other

%

8.3

0.0

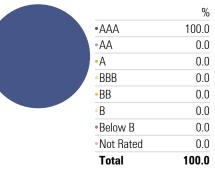
0.0

Total

Power Finance Corporation Ltd.

Reliance Industries Limited

INDUSIND BANK LIMITED



% 6.0

4.6

3.1

27

27

2.6

2.6

2.5

2.4

2.3

68.4

100.0



Investment Objective

Manager Biography

Anil Bamboli since 11/20/2018 Chirag Dagli since 7/31/2019

The fund seeks to generate income / capital appr through investment in debt securities and money instruments. There is no assurance that the invest objective of the Scheme will be realized.